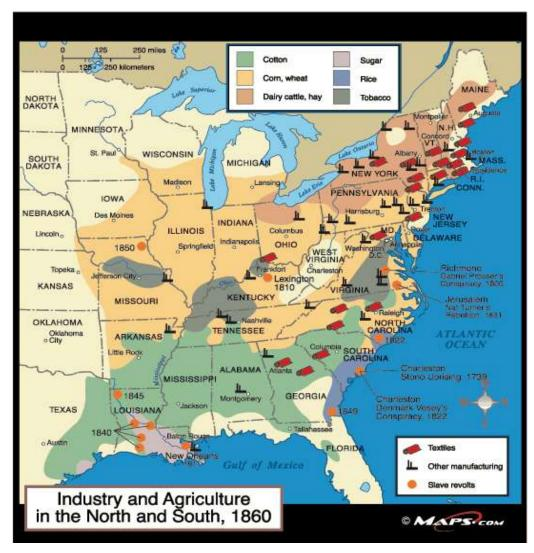
Grade 7 History of the United States and New York Unit 5: A Nation Divided and Reunited Lesson 1 Sectional Differences

Name:	Date:
ranic	Date

Use the documents to draw conclusions about the differences between the North and South

Document: Industry and Agriculture in the North and South 1860




Source: www.thedevateoverslaver.wordpress.com-

2.	Based on the map and your knowledge of this time period, why did the South depend on slave labor?


1. What are the primary cash crops and industrial activities in the North? The South?

Document: Pictorial Comparison of North and South



Pittsburg Factories

Source: http://en.wikipedia.org/wiki/History_of_Pittsburgh



Currier and Ives: A Cotton Plantation

Grade 7 History of the United States and New York Unit 5: A Nation Divided and Reunited Lesson 1 Sectional Differences

1.Based on the two images, describe the differences between life in the North and South.

NORTH	SOUTH		
TOMIT	500111		
2. Describe the economy of the North. What jobs, industries,	and products are depicted?		
3. Describe the economy of the South. What jobs, industries,	and products are depicted?		
5. Describe the economy of the South. What jobs, industries,	and products are depicted:		
4. How might the differences featured in these two images le	ad to sectionalism?		
4. How hight the differences reactived in these two images read to sectionalism:			
·			

Grade 7 History of the United States and New York Unit 5: A Nation Divided and Reunited Lesson 1 Sectional Differences

Name:_

A Nation Divided and Reunited

Date:_____

Using the documents and your knowledge of Social Studies complete the chart below to compare and contrast the land South on the eve of the Civil War.				
	NORTH	SOUTH		
Geography	3,03333	20011		
What does the land look like? What is the climate?				
Economy				
What are common jobs? What is produced and sold?				
Society Who lives there?				
Technology What new inventions are widely used?				